

Restrictor valve with reverse free flow check Sandwich construction

- Q_{max} = 100 l/min
- Q_N = 60 l/min
- = 350 bar • **p**_{max}

DESCRIPTION

Restrictor valve sandwich type NG10 with interface to ISO 4401-05. The non-return throttle valve is available in two different variants, namely the standard and the precision throttle (FD). The turning knob is made from aluminium, all other parts made of steel, have been phosphated.

NG10 ISO 4401-05

Using the precision thread adjusting spind-

le, the restriction of the volume flow can be

continuously adjusted. With the spindle fully

screwed home, the volume flow is zero, and a

metallic edge makes a leak-tight closure. In the

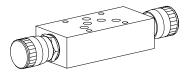
opposite direction, the spring-loaded tapered

piston opens and volume flow with a load

pressure drop is enabled. The throttle effect

is produced ba an annular gap which can be varied in size, or by means of a triangular edge. Because of the nature of the design, there is

only a small amount of leakage.



APPLICATION

Sandwich type, one-way restrictors are used where volume flows have to be controlled in one flow direction according to the load. Depending on the application, a distinction is made between restricting the forward flow or the return flow. These sandwich valves are particularly suitable for machine tools and also all kinds of handling operations.

TYPE CODE

FUNCTION

			Α	URD	10	#
International standard interface ISO						
Throttle check valve						
Type list / function						
Meter-out	in A in A and B	A	in B	В		
Meter-in	in A in A and B	VA V	in B	VB		
Nominal size 10						
Standard Precision throttle	-	·FD				
Design-Index (Subject	to change)					

GENERAL SPECIFICATIONS

Denomination	Restrictor valve with reverse free flow check				
Nominal size	NG10 acc. to ISO 4401-05				
Construction	Sandwich				
Mounting	4 mounting holes for socket head cap screws				
	M6 or stud screws M6				
Connections	Threaded connection plates, Multi-flange				
	subplates, Longitudinal stacking system				
Ambient temperature	-20+50° C				
Mounting position	any				
Fastening torque	M_{D} = 9,5 Nm (Qual. 8.8) for fastening screws				
Weight	Depending on the type 1,82,3 kg				

HYDRAULIC SPECIFICATIONS

Fluid Contamination efficiency

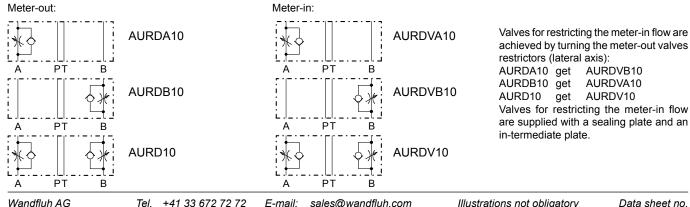
Viscosity range Fluid temperature Peak pressure Pressure required to open the check valve Nominal volume flow rates

Max. volume flow Leakage volume flow

Mineraoil, other fluid on request ISO 4406:1999, class 20/18/14...21/19/15 (Required filtration grade ß $10...25 \ge 75$) refer to data sheet 1.0-50/2 12 mm²/s...320 mm²/s -20...+70°C $p_{max} = 350 \text{ bar}$

 $p_{o} = 0.8 \text{ bar}$ Q_N = 60 l/min $Q_{_{N}}^{\dot{}}$ at 10 bar valve pressure loss $Q_{max}^{"}$ = 100 l/min Almost leak free with closed restrictor

TYPE LIST / FUNCTION



Postfach CH-3714 Frutigen

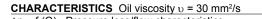
Fax +41 33 672 72 12

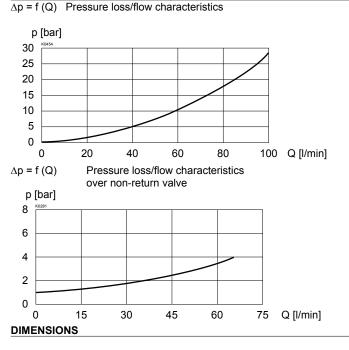
sales@wandfluh.com Internet: www.wandfluh.com

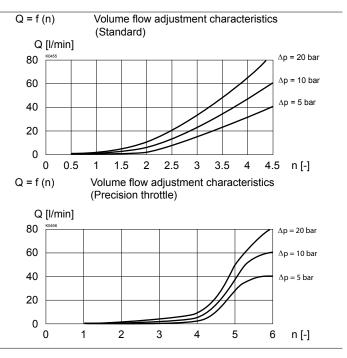
Data subject to change

Data sheet no. 2.4-870E 1/2 Edition 09 42

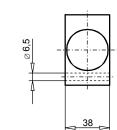


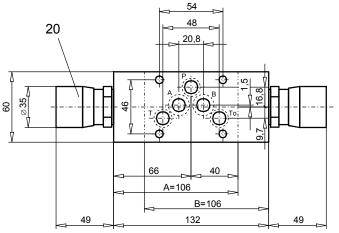






Meter-out





15

ሱ

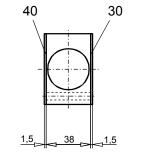
VB=106

10

Ċ

VA=106

V=132



Meter-in

PARTS LISTS

Position	Article	Description
10	160.2120	O-ring ID 12,42x1,78
15	160.2132	O-ring ID 13,10x2,62
		in line with check valve
20	114.1201	Turning knob
30	173.4650	Sealing plate ADB10
40	173.4700	Intermediate plate AZB10

Technical explanation see data sheet 1.0-100

Wandfluh AG Postfach CH-3714 Frutigen *E-mail:* sales@wandfluh.com Internet: www.wandfluh.com Illustrations not obligatory Data subject to change